

Continuous Cord/Clutch
Operation



Motorized Operation

# Combi Shade®

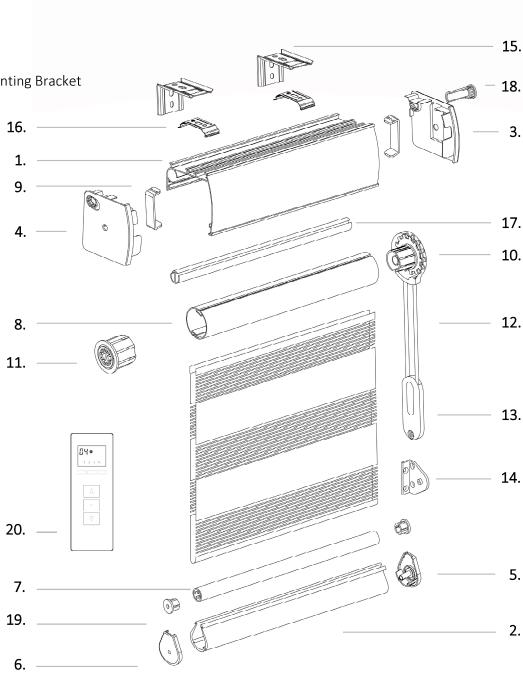
Combi Shade® features an alternating pattern of sheer and solid fabric bands that allow the shade to open and close while traversing. Wide range of textures and patterns come in a variety of colors and are available in light filtering and room darkening options. Paired with our wide range of fabrics, the innovative CSA-153™ cassette system features unique solutions to provide for ease of installation.

- Cassette & Bottom Rail with Matching Fabric Insert.
- Clutch/continuous cord operated shades are equipped with cord tension devices to prevent loops or loose cords from forming.
- Motorized operation utilizes industry leading motors that are know for their quiet operation and ease of use.

# **Product Component Overview**

# Combi Shade® System

- 1. Cassette
- 2. Bottom rail
- 3. Cassette End Cap (Right)
- 4. Cassette End Cap (Left)
- 5. Bottom Rail End Cap (Right)
- 6. Bottom Rail End Cap (Left)
- 7. Bottom Rod
- 8. Tube (38mm)
- 9. Inner Bracket (L)
- 10. Clutch (38mm)
- 11. Idle End Plug
- 12. Continuous Cord
- 13. Cord Tension Device
- 14. Cord Tension Device Mounting Bracket
- 15. Mounting Bracket
- 16. Clip
- 17. Level Controller
- 18. Level Controller Cap
- 19. Bottom Rod End Cap
- 20. Remote



#### Minimum Size

| Clutch operated with continuous cord | 8" x 16"      |
|--------------------------------------|---------------|
| Rechargeable Battery Motor           | 22 1/2" x 16" |
| Hardwired DC Motor                   | 15 5/8" x 16" |

<sup>\*</sup>Please refer to Fabric Technical Data pg. CO-10 for further information regarding maximum shade size.

## Standard Cord Length

| Shade Height  | Cord Length |
|---------------|-------------|
| 18"-27 7/8"   | 18"         |
| 28"-39 7/8"   | 24"         |
| 40"-59 7/8"   | 36"         |
| 60"-83 7/8"   | 48"         |
| 84"-107 7/8"  | 60"         |
| 108" and over | 72"         |


<sup>\*</sup>Surcharge of \$8.00 will apply to any cord or metal chain measuring above 97" to 140".

## **Bracket Requirements**

| Shade Size    | # of Brackets |
|---------------|---------------|
| Up to 40"     | 2             |
| 40 1/8" - 70" | 3             |
| 70 1/8" - 96" | 4             |


# Side by Side Alignment

- Allowable tolerance for fabric pattern alignment of side-by-side shades is up to ¼".
- Only applicable for shades ordered at the same time with identical height, fabric style, and color.
- Please specify desired line numbers under the side-byside column on the order form.









Representation of side by side aligned shades



#### **Finished Dimensions**

|               | Inside Mount | <b>Outside Mount</b> | <b>End Mount</b> |
|---------------|--------------|----------------------|------------------|
|               | (IM)         | (OM)                 | (EM)             |
| Cassette unit | -1/8"        | <del>-</del> 0"      | <b>-</b> 5/8"    |
| Shade height  | -1/8"        | <b>-</b> 0"          | <b>-</b> 1/8"    |
| Fabric width  | -1 1/16"     | -1 1/16"             | -1 9/16"         |

### **Mounting Requirements**

| Inside Mount                    |        |
|---------------------------------|--------|
| Minimum Casement Depth          | 2"     |
| Fully Recessed                  | 3 5/8" |
| Outside Mount                   |        |
| Minimum Mounting Surface Height | 1 3/4" |
| End Mount                       |        |
| Minimum Casement Depth          | 2"     |
|                                 |        |

### **Light Gaps**

Light gap is measured from the edge of the window opening to the edge of fabric.

Inside Mount

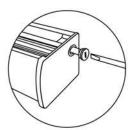
| Clutch Side   | 1/2" |
|---------------|------|
| End Plug Side | 5/8" |

#### **Fabric Note**

- The overlapping portions of sheer on the fabric may cause a slight moiré effect.
- Due to the inherent characteristics of textiles, waviness and wrinkles may be present and should be considered normal. Please note that these characteristics may be more pronounced on wider shades.

# Closing Height Adjustment

The closing height of the shade can be adjusted by rotating the level controller to either raise or lower the rear fabric position.



#### Caution!

Please proceed with caution when prying the level controller cap. Make sure to hold it in position while continuing to pull away from the face of the end cap. The rear fabric will fall out of adjustment once the geared teeth clear the opposing side.

<sup>\*\*</sup>All continuous cords will be matched to the appropriate component color. Please refer to "Color Table" see page CO-08 to CO-09.

# **CO-04** | Product Specifications

# Tube Size

| Shade Size      | Internal Dimension | Outside Dimension |
|-----------------|--------------------|-------------------|
| Up to 78"       | 36mm               | 38mm              |
| 78 1/8" & above | 38mm               | 40mm              |

# Component Color Option



# Child Safety Tension Device

In accordance with the revised American National Standard (ANSI WCMA A100.1- 2018) for Safety of

Corded Window Covering Products, Combi Shade® requires proper mounting of the tension device on cords that exceed 40% of the shades height for the product to function safely and properly. Tension devices should not be modified in any way.

#### Tile Cut

Upon request, the bottom bar assembly and fabric can be cut down to a specified size, different from the width of the cassette assembly.

#### Measuring and ordering "Tile Cut".

#### Step1


Measure the uppermost position "A" of the window opening to determine the window opening size.

#### Step 2

Measure the inside width of the window opening at the lowermost position "B" to determine the bottom window opening size

#### Step2

Please specify the determined width of the lowermost position under "tile cut" column.



## Measuring Corner Windows

There are a few different approaches to measuring for corner windows. Please consider the formed light gap in relation to viewing angle from both inside and outside and how this might affect privacy.

#### Options 1 & 2

#### Step1

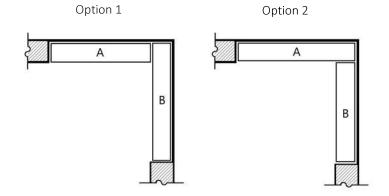
Measure the inside width of both window openings at the uppermost position to determine the widths of the cassette.

#### Step2

Decide which of the two shades will be full or butt shade.

#### Step3

Deduct 3 %" from the determined width of the butt shade.



#### Option 3

#### Step1

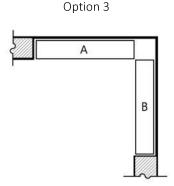
Measure the inside width of both window openings at the uppermost position to determine the widths of the cassette.

#### Step2

Once both measurements are acquired, deduct 3 %" from both shades.

#### Important!

This option will greatly increase the amount of light gap formed along the corner.









|   | P  | ric | e |   |
|---|----|-----|---|---|
| Ĝ | rc | u   | р | Α |

Crosse I Crosse II Amazon Discontinued

| WID    | TH UP TO: | 36  | 42  | 48  | 54  | 60  | 66  | 72  | 78  | 84   | 90   | 96   |
|--------|-----------|-----|-----|-----|-----|-----|-----|-----|-----|------|------|------|
|        | 42        | 151 | 176 | 200 | 225 | 251 | 276 | 300 | 325 | 351  | 376  | 400  |
|        | 48        | 170 | 200 | 229 | 257 | 286 | 315 | 343 | 373 | 400  | 430  | 458  |
|        | 54        | 192 | 225 | 257 | 290 | 322 | 355 | 386 | 419 | 451  | 484  | 515  |
|        | 60        | 215 | 251 | 286 | 322 | 358 | 393 | 430 | 465 | 501  | 537  | 573  |
|        | 66        | 235 | 276 | 315 | 355 | 393 | 433 | 473 | 512 | 553  | 590  | 631  |
| ö      | 72        | 257 | 300 | 343 | 386 | 430 | 473 | 515 | 558 | 602  | 645  | 688  |
| UP TO: | 78        | 278 | 325 | 373 | 419 | 465 | 512 | 558 | 606 | 653  | 698  | 745  |
| 보      | 84        | 300 | 351 | 400 | 451 | 501 | 553 | 602 | 653 | 702  | 753  | 802  |
| HEIGHT | 90        | 322 | 376 | 430 | 484 | 537 | 590 | 645 | 698 | 753  | 806  | 859  |
|        | 96        | 343 | 400 | 458 | 515 | 573 | 631 | 688 | 745 | 802  | 859  | 918  |
|        | 102       | 365 | 425 | 488 | 547 | 608 | 670 | 731 | 792 | 853  | 913  | 975  |
|        | 108       | 386 | 451 | 515 | 580 | 645 | 710 | 774 | 837 | 902  | 967  | 1032 |
|        | 114       | 408 | 476 | 545 | 612 | 680 | 748 | 818 | 885 | 953  | 1021 | 1089 |
|        | 120       | 430 | 501 | 573 | 645 | 718 | 788 | 859 | 932 | 1002 | 1075 | 1147 |

| Price<br>Group B |           |     | Diego<br>Shaqra<br>Lyon (Room Darkening)<br>Manama |     |     | Manresa Palau<br>Lux 1 Tone Pori (Roo<br>Junipen Kapok<br>Marsa |     |      | Room Dark | om Darkening) |      |      |  |  |
|------------------|-----------|-----|--|-----|-----|---|-----|------|-----------|---------------|------|------|--|--|
| WID              | TH UP TO: | 36  | 42   | 48  | 54  | 60  | 66  | 72   | 78        | 84            | 90   | 96   |  |  |
|                  | 42        | 187 | 218  | 251 | 282 | 313   | 345 | 376  | 407       | 439           | 471  | 501  |  |  |
|                  | 48        | 215 | 251  | 286 | 322 | 358   | 393 | 430  | 465       | 501           | 537  | 573  |  |  |
|                  | 54        | 242 | 282  | 322 | 361 | 402   | 442 | 484  | 524       | 564           | 605  | 645  |  |  |
|                  | 60        | 268 | 313  | 358 | 402 | 447   | 491 | 537  | 581       | 627           | 671  | 718  |  |  |
|                  | 66        | 295 | 345  | 393 | 442 | 491   | 541 | 590  | 640       | 689           | 738  | 788  |  |  |
|                  | 72        | 322 | 376  | 430 | 484 | 537   | 590 | 645  | 698       | 753           | 806  | 859  |  |  |
| НЕІСНТ UP ТО:    | 78        | 348 | 407  | 465 | 524 | 581   | 640 | 698  | 757       | 814           | 872  | 932  |  |  |
| F                | 84        | 376 | 439  | 501 | 564 | 627   | 689 | 753  | 814       | 878           | 941  | 1002 |  |  |
| EIG              | 90        | 402 | 471  | 537 | 605 | 671   | 738 | 806  | 872       | 941           | 1008 | 1075 |  |  |
|                  | 96        | 430 | 501  | 573 | 645 | 718   | 788 | 859  | 932       | 1002          | 1075 | 1147 |  |  |
|                  | 102       | 456 | 532  | 608 | 685 | 762   | 837 | 913  | 991       | 1066          | 1141 | 1218 |  |  |
|                  | 108       | 484 | 564  | 645 | 724 | 806   | 887 | 967  | 1048      | 1130          | 1209 | 1290 |  |  |
|                  | 114       | 510 | 595  | 680 | 764 | 852   | 936 | 1021 | 1106      | 1191          | 1275 | 1362 |  |  |
|                  | 120       | 537 | 627  | 718 | 806 | 896   | 985 | 1075 | 1165      | 1255          | 1344 | 1433 |  |  |









| Price<br>Group C   |     | Manado<br>Bari Pleats<br>Rodos (Room Darkening ) |     |      | Gaya (Room Darkening)<br>Sandbox (Room Darkening)<br>Picos |      |      | Premium (Room Darkening)<br>Plymouth<br>Dundee |      |      |      |
|--------------------|-----|--|-----|------|--|------|------|--|------|------|------|
| WIDTH UP TO:       | 36  | 42   | 48  | 54   | 60   | 66   | 72   | 78   | 84   | 90   | 96   |
| 42                 | 251 | 293  | 334 | 376  | 417  | 459  | 501  | 542  | 584  | 627  | 670  |
| 48                 | 286 | 334  | 382 | 430  | 478  | 525  | 573  | 621  | 670  | 718  | 763  |
| 54                 | 322 | 376  | 430 | 484  | 537  | 590  | 645  | 698  | 753  | 806  | 859  |
| 60                 | 358 | 417  | 478 | 537  | 597  | 657  | 718  | 776  | 836  | 896  | 954  |
| 66                 | 393 | 459  | 525 | 590  | 657  | 722  | 788  | 854  | 919  | 985  | 1050 |
| ë <b>72</b>        | 430 | 501  | 573 | 645  | 718  | 788  | 859  | 932  | 1002 | 1075 | 1147 |
| <b>5</b> 78        | 465 | 542  | 621 | 698  | 776  | 854  | 932  | 1009   | 1087 | 1165 | 1242 |
| 1 76<br>1 84<br>90 | 501 | 584  | 670 | 753  | 836  | 919  | 1002 | 1087   | 1171 | 1255 | 1338 |
| 里 90               | 537 | 627  | 718 | 806  | 896  | 985  | 1075 | 1165   | 1255 | 1344 | 1433 |
| 96                 | 573 | 670  | 763 | 859  | 954  | 1050 | 1147 | 1242   | 1338 | 1433 | 1529 |
| 102                | 608 | 711  | 811 | 913  | 1015   | 1117 | 1218 | 1320   | 1421 | 1522 | 1625 |
| 108                | 645 | 753  | 859 | 967  | 1075   | 1182 | 1290 | 1398   | 1504 | 1612 | 1720 |
| 114                | 680 | 794  | 907 | 1021 | 1134   | 1248 | 1362 | 1474   | 1589 | 1702 | 1816 |
| 120                | 718 | 836  | 954 | 1075 | 1190   | 1314 | 1433 | 1552   | 1672 | 1791 | 1911 |

| Pr  | ice |   |
|-----|-----|---|
| Gro | up  | D |

Caribou Almond (Room Darkening)

| WIDT   | TH UP TO: | 36  | 42   | 48   | 54   | 60   | 66   | 72   | 78   | 84   | 90   | 96   |
|--------|-----------|-----|------|------|------|------|------|------|------|------|------|------|
|        | 42        | 324 | 377  | 432  | 485  | 540  | 594  | 647  | 702  | 755  | 810  | 863  |
|        | 48        | 369 | 432  | 493  | 555  | 616  | 679  | 740  | 802  | 863  | 926  | 987  |
|        | 54        | 416 | 485  | 555  | 624  | 694  | 763  | 833  | 902  | 971  | 1041 | 1110 |
|        | 60        | 463 | 540  | 616  | 694  | 771  | 848  | 926  | 1002 | 1080 | 1157 | 1234 |
|        | 66        | 508 | 594  | 679  | 763  | 848  | 933  | 1018 | 1102 | 1188 | 1273 | 1357 |
| . TO:  | 72        | 555 | 647  | 740  | 833  | 926  | 1018 | 1110 | 1218 | 1296 | 1388 | 1481 |
| T UP   | 78        | 602 | 702  | 802  | 902  | 1002 | 1102 | 1204 | 1304 | 1404 | 1504 | 1604 |
| HEIGHT | 84        | 647 | 755  | 863  | 971  | 1080 | 1204 | 1296 | 1404 | 1512 | 1620 | 1728 |
| 坣      | 90        | 694 | 810  | 926  | 1041 | 1157 | 1273 | 1388 | 1504 | 1620 | 1736 | 1851 |
|        | 96        | 740 | 863  | 987  | 1110 | 1234 | 1357 | 1481 | 1604 | 1728 | 1851 | 1975 |
|        | 102       | 787 | 918  | 1049 | 1180 | 1312 | 1443 | 1573 | 1704 | 1836 | 1967 | 2098 |
|        | 108       | 833 | 971  | 1110 | 1249 | 1388 | 1528 | 1667 | 1806 | 1944 | 2083 | 2222 |
|        | 114       | 879 | 1026 | 1173 | 1320 | 1465 | 1612 | 1759 | 1906 | 2051 | 2198 | 2345 |
|        | 120       | 926 | 1080 | 1234 | 1388 | 1543 | 1697 | 1851 | 2006 | 2161 | 2314 | 2469 |

Note:Product price only, does not include freight, state/local taxes, measuring and installation, and other services associated with custom installation.

# Combi Shade® Color Table

| Product Name                      | Color | Color Name    | Component<br>Color |
|-----------------------------------|-------|---------------|--------------------|
|                                   | CR-01 | White         | White              |
|                                   | CR-02 | Oliver        | Ivory              |
|                                   | CR-03 | Forest        | lvory              |
| CROSSE I                          | CR-04 | Purple        | Ivory              |
| DECK# C-01                        | CR-05 | Eggplant      | lvory              |
| 75502850                          | CR-06 | Sky Blue      | Ivory              |
|                                   | CR-07 | Dark Blue     | lvory              |
|                                   | CR-08 | Colony Blue   | Ivory              |
|                                   | CR-09 | Baltic        | lvory              |
|                                   | CR-10 | Red           | lvory              |
|                                   | CR-11 | Brown         | Brown              |
|                                   | CR-12 | Beige         | lvory              |
|                                   | CR-13 | Caramel       | Brown              |
| CROSSE II<br>DECK# C-02           | CR-14 | Mocha         | Brown              |
| 75502850                          | CR-15 | Storm         | Grey               |
|                                   | CR-16 | Ash           | Grey               |
|                                   | CR-17 | Dark Grey     | Grey               |
|                                   | CR-18 | Black & Black | Black              |
| <b>AMAZON</b> DECK# C-03 95752850 |       |               |                    |
|                                   |       |               |                    |
|                                   | CB-01 | White         | White              |
| CARIBOU                           | CB-02 | Sand          | Ivory              |
| DECK# C-06                        | CB-03 | Grey          | Grey               |
| 139028550                         | СВ-04 | Teak          | Brown              |
|                                   | CB-05 | Black Brown   | Black              |
|                                   | DG-01 | White         | White              |
|                                   | DG-02 | Ivory         | lvory              |
| DIEGO                             | DG-03 | Stone Blue    | lvory              |
| DECK# C-07<br>957028530           | DG-04 | Grey          | Grey               |
| 93/020330                         | DG-05 | Brown         | Brown              |
|                                   | MN-01 | White         | White              |
|                                   | MN-02 | Light Grey    | Grey               |
| MANADO                            | MN-03 | Sand          | lvory              |
| DECK# C-10                        | MN-04 | Khaki         | Brown              |
| 75502850                          | MN-05 | Brown         | Brown              |
|                                   | MN-06 | Wood          | Brown              |
|                                   | MN-07 | Charcoal      | Grey               |

| Product Name              | Color          | Color Name     | Component<br>Color  |
|---------------------------|----------------|----------------|---|
|                           | MR-01          | White          | White   |
|                           | MR-02          | Ivory          | Ivory   |
| MANRESA                   | MR-03 Cream    |                | lvory   |
| DECK# C-11<br>10702850    | MR-04          | Dark Grey      | Grey  |
| 10/02850                  | MR-05          | Stone Blue     | Grey  |
|                           | MR-06          | Blue           | Ivory   |
|                           | MR-07          | Brown          | Brown   |
|                           | PA-01          | White          | White   |
|                           | PA-02          | lvory          | Ivory   |
| PALAU                     | PA-03          | Reed           | lvory   |
| DECK# C-14                | PA-04          | Sand           | Ivory   |
| 75502840                  | PA-05          | Beige          | Ivory   |
|                           | PA-06          | Brown          | Brown   |
|                           | PA-07          | Grey           | Color White Ivory Ivory Grey Grey Ivory Brown White Ivory Ivory Ivory Ivory |
|                           | SQ-01          | White          |   |
|                           | SQ-02          | Beige          |   |
| SHAQRA                    | SQ-02          | Brown          | •   |
| DECK# C-15<br>75502850    |                | _              |   |
| 75502850                  | SQ-04          | Grey           |   |
|                           | SQ-05<br>LX-01 | Black<br>White |   |
|                           | LX-01          | lvory          |   |
|                           |                | <u>'</u>       |   |
| LUX 1 TONE                | LX-03          | Beige          | -   |
| DECK# C-16                | LX-04          | Light Grey     | Grey  |
| 75502850                  | LX-05          | Grey           | · ·   |
|                           | LX-06          | Dark Grey      |   |
|                           | LX-07          | Black          | Black   |
|                           | AB-01          | White          | White   |
|                           | AB-02          | lvory          | lvory   |
|                           | AB-03          | Beige          | Ivory   |
| ALMOND                    | AB-04          | Baby Pink      | Ivory   |
| Room Darkening            | AB-05          | Baby Green     | lvory   |
| DECK# C-19<br>107028540-A | AB-06          | Baby Blue      | lvory   |
| 10702051071               | AB-07          | Sky Blue       | lvory   |
|                           | AB-08          | Grey           | Grey  |
|                           | AB-09          | Dark Grey      | Grey  |
|                           | GA-01          | lvory          | Ivory   |
|                           | GA-02          | Beige          | lvory   |
| GAYA                      | GA-03          | Grey           |   |
| Room Darkening            | GA-04          | GA-04 Brown    |   |
| DECK# C-20<br>10602850-B  | GA-05          | Chocolate      | Brown   |
|                           | GA-06          | Khaki          | Brown   |
|                           | GA-07          | Charcoal       | Black   |

| Product Name                 | Color | Color Name  | Component<br>Color |  |
|------------------------------|-------|---|--------------------|--|
|                              | LY-01 | White   | White              |  |
|                              | LY-02 | Ivory   | Ivory              |  |
| LYON<br>Room Darkening       | LY-03 | Beige   | lvory              |  |
| DECK# C-22                   | LY-04 | Light Grey  | Grey               |  |
| 10602850-B                   | LY-05 | Grey  | Grey               |  |
|                              | LY-06 | Khaki   | Brown              |  |
|                              | LY-07 | Dark  | Brown              |  |
|                              | PB-01 | Ivory   | White              |  |
| PREMIUM<br>Room Darkening    | PB-02 | Latte   | lvory              |  |
| DECK# C-23                   | PB-03 | Ocher   | lvory              |  |
| 80502850-A                   | PB-04 | Grey  | Grey               |  |
|                              | PB-05 | Dark Grey   | Grey               |  |
|                              | BP-01 | White   | White              |  |
| BARI PLEATS                  | BP-02 | Ivory   | Ivory              |  |
| DECK# C-25<br>115802840      | BP-03 | Beige   | lvory              |  |
| 115802840                    | BP-04 | PB-02 Latte PB-03 Ocher PB-04 Grey PB-05 Dark Grey BP-01 White BP-02 Ivory BP-03 Beige BP-04 Grey BP-05 Cocoa JU-01 White JU-02 Cream JU-03 Latte JU-04 Grey JU-05 Chocolate KA-01 White KA-02 Latte KA-03 Mushroom KA-04 Ashtree KA-05 Grey KA-06 Graphite KA-07 Khaki | Grey               |  |
|                              | BP-05 | Cocoa   | Brown              |  |
|                              | JU-01 | White   | White              |  |
| JUNIPEN                      | JU-02 | Cream   | lvory              |  |
| DECK# C-26<br>75502850       | JU-03 | Latte   | lvory              |  |
| 73302830                     | JU-04 | Grey  | Grey               |  |
|                              | JU-05 | Chocolate   | Brown              |  |
|                              | KA-01 | White   | White              |  |
|                              | KA-02 | Latte   | Ivory              |  |
| КАРОК                        | KA-03 | Mushroom  | lvory              |  |
| DECK# C-27<br>75502850       | KA-04 | Ashtree   | Ivory              |  |
|                              | KA-05 | Grey  | Grey               |  |
|                              | KA-06 | Graphite  | Grey               |  |
|                              | KA-07 | Khaki   | Brown              |  |
|                              | SB-01 | Latte   | lvory              |  |
| SANDBOX                      | SB-02 | Khaki   | Brown              |  |
| Room Darkening<br>DECK# C-28 | SB-03 | Light Grey  | Grey               |  |
| 120802850-B                  | SB-04 | Grey  | Grey               |  |
|                              | SB-05 | Cobalt  | Grey               |  |
|                              | AR-01 | White   | White              |  |
|                              | AR-02 | Beige   | lvory              |  |
|                              | AR-03 | Coconut   | Ivory              |  |
| MANAMA<br>DECK# C-29         | AR-04 | Brown   | Brown              |  |
| 75502850                     | AR-05 | Choco   | Brown              |  |
|                              | AR-06 | Grey  | Grey               |  |
|                              | AR-07 | Charcoal  | Black              |  |

| Product Name                 | Color | Color Name  | Component<br>Color |  |
|------------------------------|-------|-------------|--------------------|--|
|                              | BE-01 | Ice White   | White              |  |
| PLYMOUTH                     | BE-02 | White       | White              |  |
| DECK# C-30                   | BE-03 | Pebble      | lvory              |  |
| 755028540                    | BE-04 | Latte       | lvory              |  |
|                              | BE-05 | Grey        | Grey               |  |
| RODOS                        | MU-01 | White       | White              |  |
| Room Darkening<br>DECK# C-31 | MU-02 | Peach       | lvory              |  |
| 120802850-C                  | MU-03 | Dark Grey   | Grey               |  |
|                              | MU-04 | Brown       | Brown              |  |
|                              | MU-05 | Navy        | Black              |  |
|                              | PH-01 | White       | White              |  |
| MARSA                        | PH-02 | Beige       | lvory              |  |
| DECK# C-32                   | PH-03 | Taupe       | Grey               |  |
| 755028540                    | PH-04 | Choco       | Brown              |  |
|                              | PH-05 | Black       | Black              |  |
|                              | RU-01 | White       | White              |  |
| PICOS                        | RU-02 | Sand        | lvory              |  |
| DECK# C-33<br>1309028550     | RU-03 | Teak        | Brown              |  |
|                              | RU-04 | Grey        | Grey               |  |
|                              | RU-05 | Black/Brown | Black              |  |
|                              | VI-01 | White       | White              |  |
|                              | VI-02 | Beige       | lvory              |  |
| DUNDEE                       | VI-03 | Anthracite  | Grey               |  |
| DECK# C-34<br>80502850       | VI-04 | Navy        | Black              |  |
|                              | VI-05 | Brown       | lvory              |  |
|                              | VI-06 | Choco       | Brown              |  |
|                              | VI-07 | Blue Grey   | Grey               |  |
|                              | PO-01 | Ice White   | White              |  |
|                              | PO-02 | Ivory Dis   | continued          |  |
|                              | PO-03 | Beige       | lvory              |  |
| PORI<br>Room Darkening       | PO-04 | Silver Grey | Grey               |  |
| DECK# C-35<br>100702850-C    | PO-05 | Brown       | Brown              |  |
| 100/02850-C                  | PO-06 | Dark Grey   | Grey               |  |
|                              | PO-07 | Anthracite  | Black              |  |
|                              | PO-08 | Cocoa       | Brown              |  |
|                              | PO-09 | Khaki       | lvory              |  |







| Color<br>Deck# | Pattern Name              | Fabric Info | Composition (%) | Maximum<br>Width (in) | Maximum<br>Length (in) | Maximum sqft. | Weight:<br>(g/m2)   | Thickness       | Packing                | Fire<br>Retardant | Qty of<br>Colors |
|----------------|---------------------------|-------------|-----------------|-----------------------|------------------------|---------------|---------------------|-----------------|------------------------|-------------------|------------------|
| C-01           | CROSSE I                  | 75502850    | 100% Polyester  | 96"                   | 120"                   | 80 sqft.      | 114 g/m2 (±5%)      | 0.012"<br>(±5%) | 110" x 54.6yd<br>/Roll | F/R, non<br>F/R   | 9                |
| C-02           | CROSSE II                 | 75502850    | 100% Polyester  | 96"                   | 120"                   | 80 sqft.      | 114 g/m2 (±5%)      | 0.012"<br>(±5%) | 110" x 54.6yd<br>/Roll | F/R, non<br>F/R   | 9                |
| C-03           | AMAZON                    | 95752850    | 100% Polyester  | 96"                   | 110"                   | 72 sqft.      | 152 g/m2 (±5%)      | 0.016"<br>(±5%) | 110" x 54.6yd<br>/Roll | Non F/R           | 7                |
| C-06           | CARIBOU                   | 139028550   | 100% Polyester  | 96"                   | 110"                   | 72 sqft.      | 117 g/m2 (±5%)      | 0.014"<br>(±5%) | 112" x 54.6yd<br>/Roll | Non F/R           | 5                |
| C- <b>07</b>   | DIEGO                     | 957028530   | 100% Polyester  | 78"                   | 68"                    | 36 sqft.      | 182.3 g/m2<br>(±5%) | 0.029"<br>(±5%) | 112" x 32.8yd<br>/Roll | Non F/R           | 5                |
| C-10           | MANADO                    | 75502850    | 100% Polyester  | 96"                   | 110"                   | 51 sqft.      | 130g/m2 (±5%)       | 0.017"<br>(±5%) | 110" x 54.6yd<br>/Roll | Non F/R           | 7                |
| C-11           | MANRESA                   | 10702850    | 100% Polyester  | 96"                   | 120"                   | 80 sqft       | 132.8 g/m2<br>(±5%) | 0.014"<br>(±5%) | 110" x 54.6yd<br>/Roll | Non F/R           | 7                |
| C-14           | PALAU                     | 75502840    | 100% Polyester  | 78"                   | 76"                    | 42 sqft.      | 187 g/m2 (±5%)      | 0.029"<br>(±5%) | 110" x 43.7yd<br>/Roll | Non F/R           | 7                |
| C-15           | SHAQRA                    | 75502850    | 100% Polyester  | 78"                   | 96"                    | 46 sqft.      | 252 g/m2 (±5%)      | 0.007"<br>(±5%) | 110" x 54.6yd<br>/Roll | Non F/R           | 5                |
| C-16           | LUX 1 TONE                | 75502850    | 100% Polyester  | 96"                   | 120"                   | 80 sqft.      | 129 g/m2 (±5%)      | 0.011"<br>(±5%) | 110" x 54.6yd<br>/Roll | Non F/R           | 7                |
| C-19           | ALMOND<br>Room Darkening  | 107028540   | 100% Polyester  | 76"                   | 98"                    | 51 sqft.      | 208 g/m2 (±5%)      | 0.022"<br>(±5%) | 112" x 43.7yd<br>/Roll | Non F/R           | 9                |
| C-20           | GAYA<br>Room Darkening    | 10602850    | 100% Polyester  | 96"                   | 98"                    | 51 sqft.      | 169 g/m2 (±5%)      | 0.016"<br>(±5%) | 110" x 54.6yd<br>/Roll | F/R, non<br>F/R   | 7                |
| C-22           | LYON<br>Room Darkening    | 10602850    | 100% Polyester  | 96"                   | 98"                    | 46 sqft.      | 200g/m2 (±5%)       | 0.020"<br>(±5%) | 110" x 54.6yd<br>/Roll | Non F/R           | 7                |
| C-23           | PREMIUM<br>Room Darkening | 80502850    | 100% Polyester  | 96"                   | 98"                    | 51 sqft.      | 175 g/m2 (±5%)      | 0.019"<br>(±5%) | 110" x 54.6yd<br>/Roll | Non F/R           | 5                |
| C-25           | BARI PLEATS               | 115802840   | 100% Polyester  | 78"                   | 62"                    | 36 sqft.      | 166 g/m2 (±5%)      | 0.029"<br>(±5%) | 110" x 43.7yd<br>/Roll | Non F/R           | 5                |
| C- <b>26</b>   | JUNIPEN                   | 75502850    | 100% Polyester  | 96"                   | 120"                   | 80 sqft.      | 110 g/m2 (±5%)      | 0.015"<br>(±5%) | 110" x 54.6yd<br>/Roll | F/R               | 5                |
| C-27           | КАРОК                     | 75502850    | 100% Polyester  | 96"                   | 110"                   | 70 sqft.      | 138 g/m2 (±5%)      | 0.014"<br>(±5%) | 110" x 54.6yd<br>/Roll | F/R               | 6                |
| C-28           | SANDBOX<br>Room Darkening | 120802850   | 100% Polyester  | 84"                   | 96"                    | 55 sqft.      | 190 g/m2 (±5%)      | 0.019"<br>(±5%) | 110" x 54.6yd<br>/Roll | F/R               | 5                |
| C-29           | MANAMA                    | 75502850    | 100% Polyester  | 96"                   | 110"                   | 70 sqft.      | 101 g/m2 (±5%)      | 0.014"<br>(±5%) | 110" x 54.6yd<br>/Roll | N/A               | 7                |
| C-30           | PLYMOUTH                  | 755028540   | 100% Polyester  | 96"                   | 98"                    | 60 sqft.      | 92 g/m2 (±5%)       | 0.019"<br>(±5%) | 112" x 43.7yd<br>/Roll | N/A               | 5                |
| C-31           | RODOS<br>Room Darkening   | 120802850   | 100% Polyester  | 78"                   | 98"                    | 53 sqft.      | 148 g/m2 (±5%)      | 0.014"<br>(±5%) | 110" x 54.6yd<br>/Roll | N/A               | 5                |
| C- 32          | MARSA                     | 75502850    | 100% Polyester  | 96"                   | 98"                    | 60 sqft.      | 93 g/m2 (±5%)       | 0.019"<br>(±5%) | 110" x 54.6yd<br>/Roll | N/A               | 5                |
| C-33           | PICOS                     | 1309028550  | 100% Polyester  | 96"                   | 110"                   | 70 sqft.      | 113.6 g/m2<br>(±5%) | 0.014"<br>(±5%) | 112" x 54.6yd<br>/Roll | N/A               | 5                |
| C-34           | DUNDEE                    | 80502850    | 100% Polyester  | 96"                   | 120"                   | 80 sqft.      | 84.6 g/m2 (±5%)     | 0.011"<br>(±5%) | 112" x 54.6yd<br>/Roll | N/A               | 7                |
| C-35           | PORI<br>Room Darkening    | 100702850   | 100% Polyester  | 96"                   | 98"                    | 60 sqft.      | 172 g/m2 (±5%)      | 0.019"<br>(±5%) | 112" x 54.6yd<br>/Roll | N/A               | 9                |



### Avant Collection Motorized Pricing):

Motor – Built-in Rechargeable Battery (Minimum Width 22 ½") \$440.00 12V Motor – External Rechargeable Battery Pack (Minimum width15 5/8") \$600.00

Charger \$70.00 10 ft Extension Cable \$50.00

1-Channel Remote \$90.00

5-Channel Remote \$110.00

8-Channel Remote \$160.00

16-Channel Remote \$200.00

1-Channel Wall Switch \$100.00

2-Channel Wall Switch \$120.00

8-Channel Wall Switch \$170.00

Alpha Neo Link Hub \$500.00

Note: This applies to Combi Shade, Avant Roller Shade and Triple Shades.

# **Avant Motorized Controllers**

Combi Shade\* motorized shade systems offer consumers the option of integrating their motorized shades with a compatible smart home application through the use of Neo Link Box. This small and innovative device modernizes the way consumers can operate their shades, by providing access from a smart device. Simply download the free Neo app thru Google play or Apple App store. Once set up, consumer will have the ability to control one or various shades through their smart devices remotely. In addition, the Neo link box may be integrated for voice command through Amazon Alexa, Control4, Google Home, and Savant.

# Handheld Remote Options



1 Channel Handheld Remote RE301



5 Channel Handheld Remote RE302



8 Channel Handheld Remote RE303-8c

# Wall Mount Controller Options



1 Channel Wall Mount Control RE201



2 Channel Wall Mount Control RE202



8 Channel Wall Mount Control RE203-8c



CR2032

All remotes and controllers utilize CR2032.

# Hub/Wifi Controller

